

EXAMINATION CHAIR

Model 2500-CH

Powerful, precise, automated.

Choose the S4OPTIK 2500-CH Examination Chair for convenient, motorized reclining.





Simple controls, powerful results

- Recline with ease thanks to the precision engineered motorized auto recline system
 - Extend from seated to supine, and any position in between
 - Simply press the membrane switch on either side of the chair to recline, return or stop
- Memory button Have a favourite position? one button gets you there.
 - Child Lock Safety locks all buttons.












Flexibility and comfort

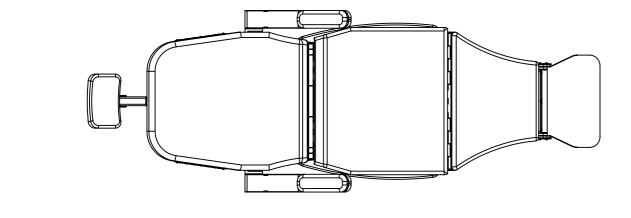
- Customize positioning for optimal treatment with individually retractable armrests
- Upholstered for maximum comfort
- Solid construction supports ingress and egress

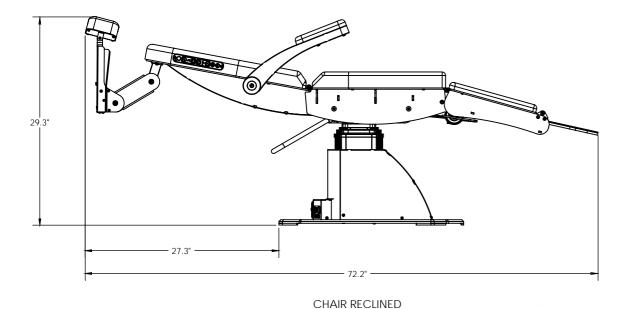


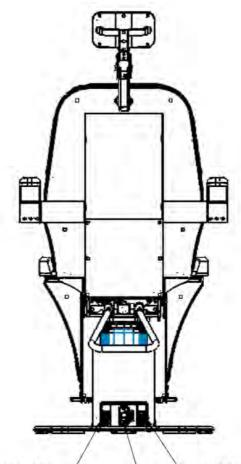
Durable support

- Enjoy safe and easy ingress and egress with the large, broad and stable footrest
- Delivers sturdy support and retracts conveniently when not needed









S40PTIK 2500-CH

Examination Chair Specs

Shipping Weight: 300 lb

Gross Weight: 265 lb

Baseplate: 22"x26"

Lift Capacity (lb): 560 lb

Ground to Seat: 21.50"

Lift Column Stroke: 11.8"

Rotation: 340°

Tilt Mechanism: Full Recline

Input Voltage: *100-240 VAC*, *50/60Hz*

Fuses: **8A Main**

4 POSITION CPC CONNECTOR 4 POSITION CPC CONNECTOR (TAKES FOOT PEDAL CABLE) (TAKES CHAIR TO STAND CABLE)

-IEC C14 INPUT POWER MODULE (TAKES POWER CORD WITH IEC C13 END)

About S4OPTIK

Modern Design, Quality Materials, Exceptional Value.

Understanding the unique needs of eye care practices all over the world, S4OPTIK delivers extraordinary value in high quality diagnostic equipment and accessories. With modern designs to enhance your o ice environment, competitive prices to help you manage your costs, and an industry leading warranty, S4OPTIK eye care instruments help you deliver the very best in patient care. Contact us today for pricing.



MERCOFRAMES OPTICAL CORP.

